Bankruptcy Market Trends

March 1, 2026

Market Trends

All Bankruptcy Filings vs Unemployment

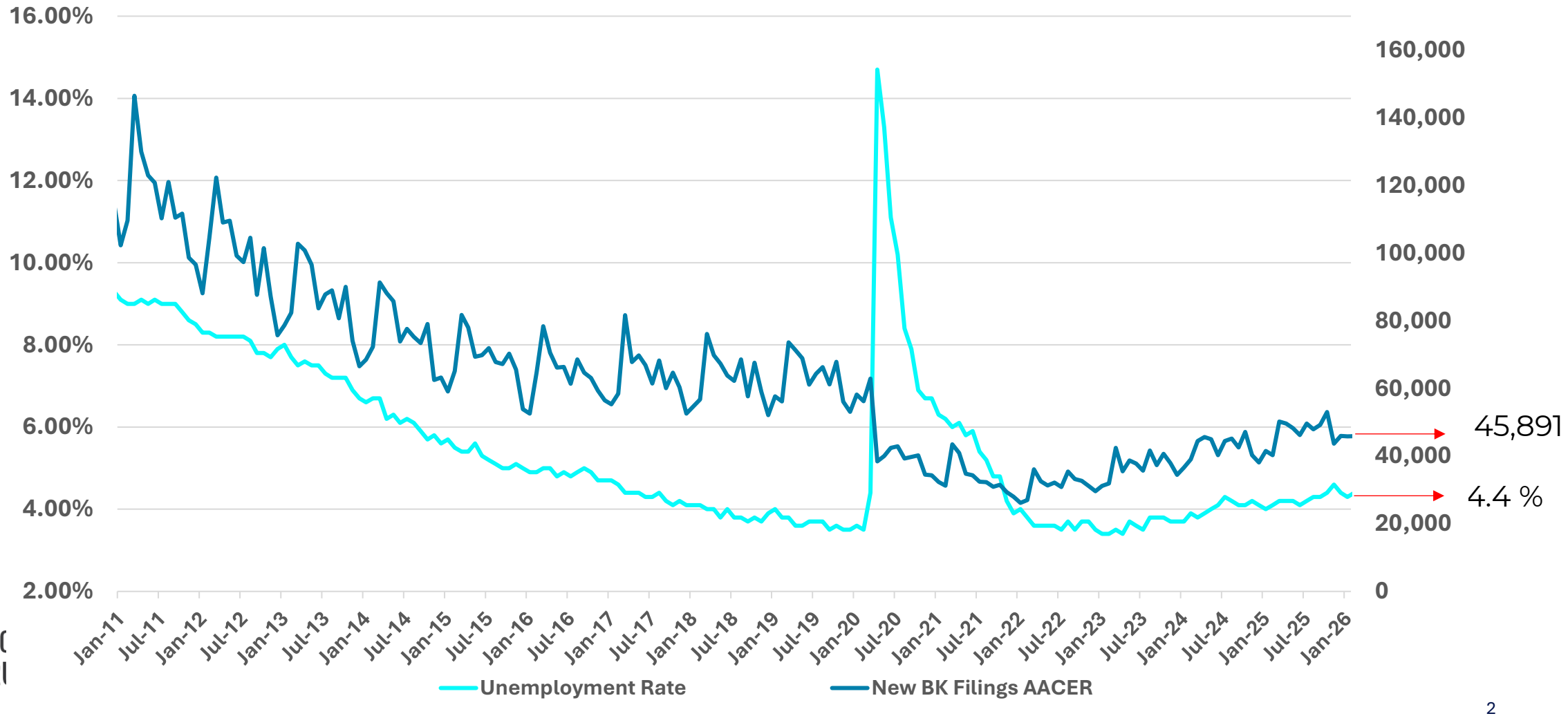

epiq

Market Trends

Individual Bankruptcy Filings vs Unemployment

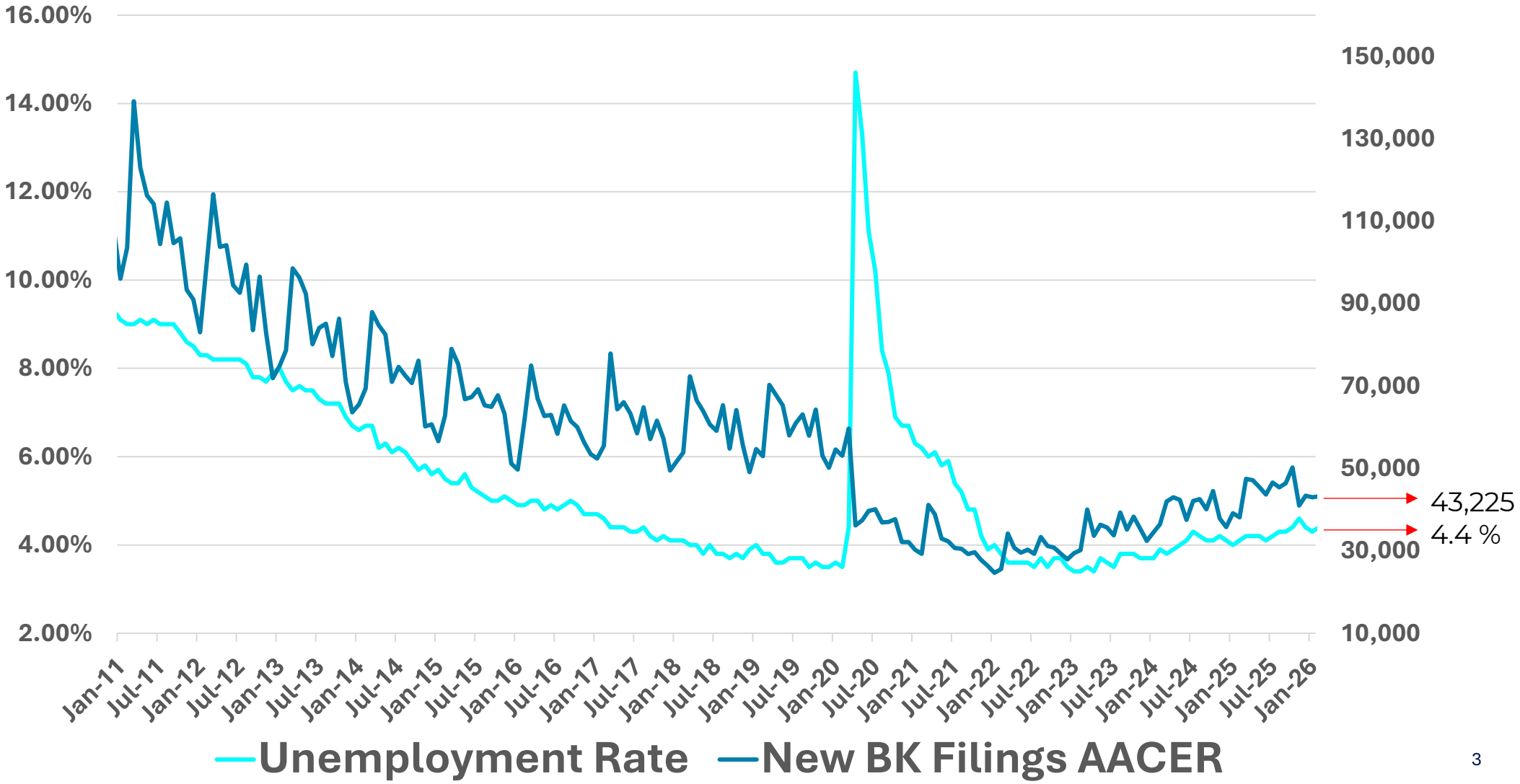

NATIONAL BANKRUPTCY SERVICES

epiq

Market Trends

Commercial Bankruptcy Filings vs Unemployment

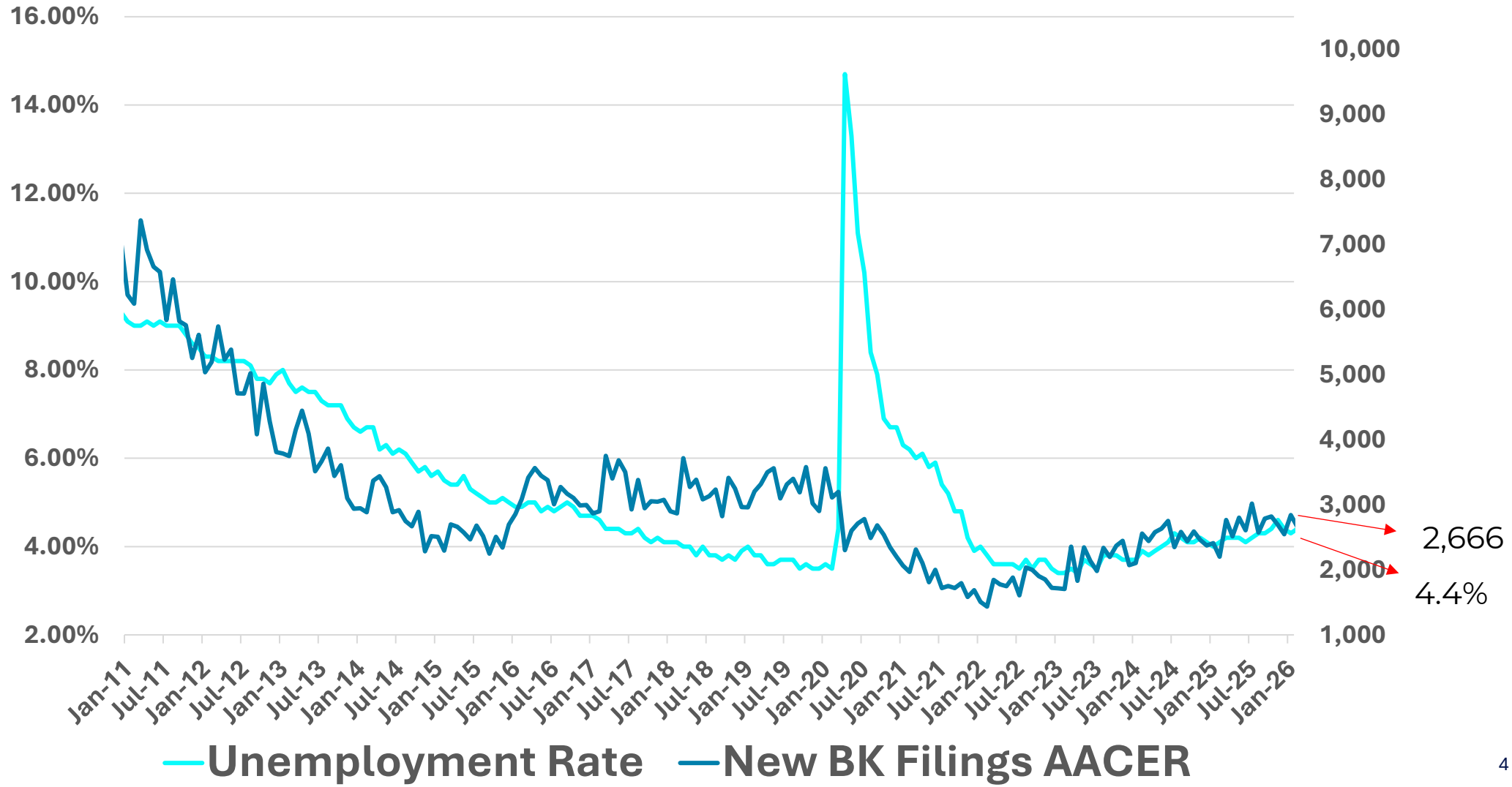

NATIONAL BANKRUPTCY SERVICES

Market Trends

All Chapters New Monthly Filings

epiq bankruptcy analytics

Filings | Open Cases | Closed Cases | Stakeholders

Summary | Periods | Trends

Filings | Summary

Reset

Proceeding Type
Bankruptcy | Adversary

Chapter
7 | 9 | 11 | 11(V) | 12 | 13 | 15 | All

Debtor Type
Individual | Commercial

As of Date 3/1/2026

Period
WTD | MTD | YTD | LW | LM | LY

Variable
Filings

Measure
Count

Filings Count - Last Month

As of Date	Selected Period	Prior Period	Change from Prior Period
Mar 01, 2026	Feb 01, 2026 to Feb 28, 2026	Jan 01, 2026 to Jan 31, 2026	Feb 01, 2026 to Feb 28, 2026
240	45,891	45,815	0.2% ▲

Filings Count by State

View by Court | All

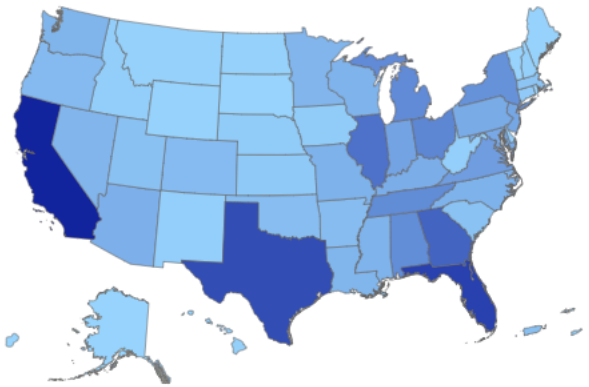

State: All

State Rank

by Selected Period

More options

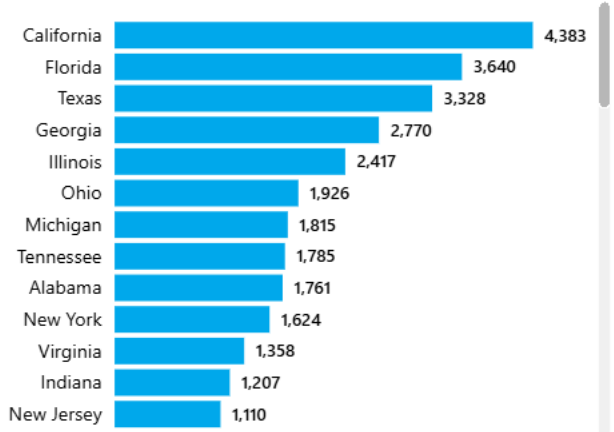

Proceeding Type: Bankruptcy | **Chapter:** 7, 9, 11, 11(V), 12, 13, 15 | **Debtor Type:** Both | **Variable:** Filings | **Measure:** Count | **Ranking:** by Selected Period

NATIONAL BANKRUPTCY SERVICES

Market Trends

All Individual Chapters New Monthly Filings

epiq bankruptcy analytics

Filings | Open Cases | Closed Cases | Stakeholders

Summary | Periods | Trends

Filings | Summary

Reset

Proceeding Type
Bankruptcy | Adversary

Chapter
7 | 9 | 11 | 11(V) | 12 | 13 | 15 | All

Debtor Type
Individual | Commercial

As of Date 3/1/2026

Period
WTD | MTD | YTD | LW | LM | LY

Variable
Filings

Measure
Count

Filings Count - Last Month

As of Date	Selected Period	Prior Period	Change from Prior Period
Mar 01, 2026	Feb 01, 2026 to Feb 28, 2026	Jan 01, 2026 to Jan 31, 2026	Feb 01, 2026 to Feb 28, 2026
208	43,225	42,959	0.6% ▲

Filings Count by State View by Court All

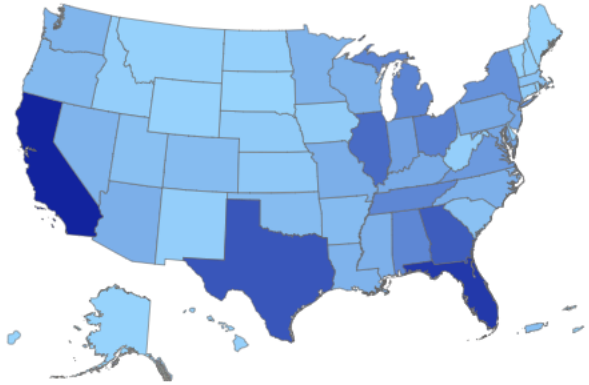

State: All

State Rank by Selected Period

More options

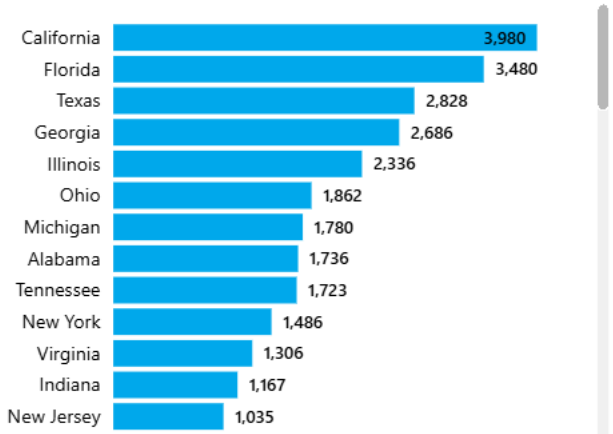

Proceeding Type: Bankruptcy | **Chapter:** 7, 9, 11, 11(V), 12, 13, 15 | **Debtor Type:** Individual | **Variable:** Filings | **Measure:** Count | **Ranking:** by Selected Period

NATIONAL BANKRUPTCY SERVICES

Market Trends

Individual Chapter 7 New Monthly Filings

epiq bankruptcy analytics

Filings | Open Cases | Closed Cases | Stakeholders

Summary | Periods | Trends

Filings | Summary

Reset

Proceeding Type
Bankruptcy | Adversary

Chapter
7 | 9 | 11 | 11(V) | 12 | 13 | 15 | All

Debtor Type
Individual | Commercial

As of Date 3/1/2025

Period
WTD | MTD | YTD | LW | LM | LY

Variable
Filings

Measure
Count

Filings Count - Last Month

As of Date	Selected Period	Prior Period	Change from Prior Period
Mar 01, 2025	Feb 01, 2025 to Feb 28, 2025	Jan 01, 2025 to Jan 31, 2025	Feb 01, 2025 to Feb 28, 2025
137	22,891	22,934	-0.2% ▼

Filings Count by State

View by Court | All

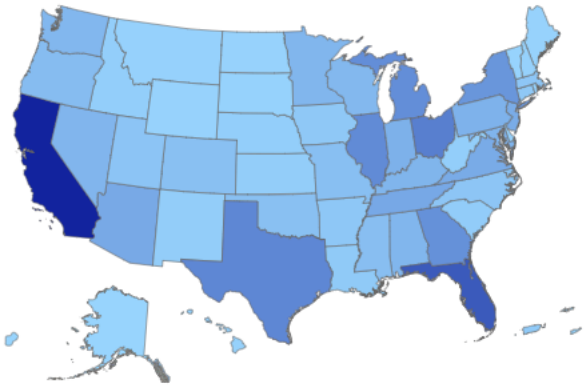

State: All

State Rank

by Selected Period

More options

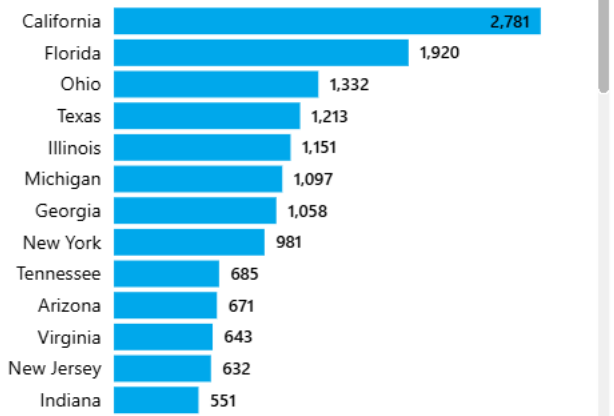

Proceeding Type: Bankruptcy | **Chapter:** 7 | **Debtor Type:** Individual | **Variable:** Filings | **Measure:** Count | **Ranking:** by Selected Period

NATIONAL BANKRUPTCY SERVICES

Market Trends

Individual Chapter 7 Monthly Filings

epiq bankruptcy analytics

Filings | Open Cases | Closed Cases | Stakeholders

Summary | Periods | Trends

Filings | Trends

Reset

Proceeding Type
Bankruptcy | Adversary

Chapter
7 | 9 | 11 | 11(V) | 12 | 13 | 15 | All

Debtor Type
Individual | Commercial

Period
2015 – 2026

Variable
Filings

Measure
Count

Interval
Monthly | Annual

Filings Count

Selected Period Total	Full Month Average	% Change
Jan 2015 to Feb 2026	Jan 2015 to Feb 2026	Jan 2015 to Feb 2026
4,023,592	30,027	-20.2% ▼

Filings Count by Court

View by State | All

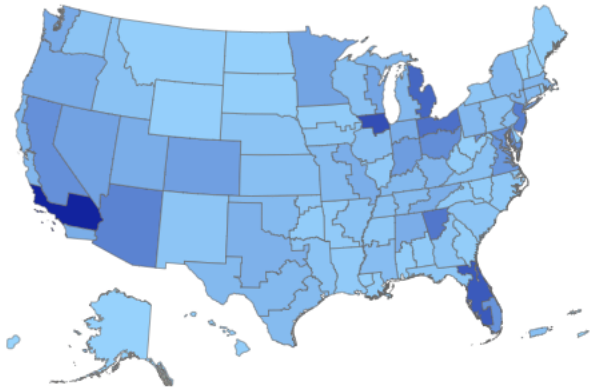

Court: All

Monthly Filings Count by Year

All

More options

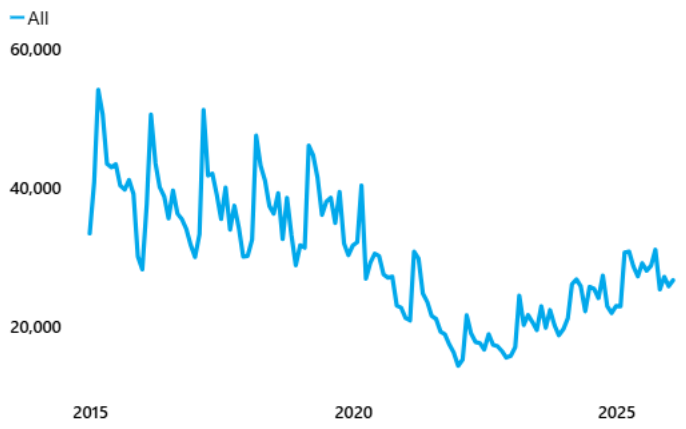

Proceeding Type: Bankruptcy | **Chapter:** 7 | **Debtor Type:** Individual | **Period:** 2015-2026 | **Variable:** Filings | **Measure:** Count | **Interval:** Monthly

NBS NATIONAL BANKRUPTCY SERVICES

Market Trends

Individual Chapter 7 Open Cases

epiq bankruptcy analytics

Filings | **Open Cases** | Closed Cases | Stakeholders

Summary | Periods | Trends

Open Cases | Trends

Reset

Proceeding Type
Bankruptcy | Adversary

Chapter
7 | 9 | 11 | 11(V) | 12 | 13 | 15 | All

Debtor Type
Individual | Commercial

Period
2015 – 2026

Variable
Open Cases

Measure
Count

Interval
Monthly | Annual

Open Cases Count

End of Selected Periods	Monthly Average	% Change
Jan 2015 to Feb 2026	Jan 2015 to Feb 2026	Jan 2015 to Feb 2026
156,561	203,583	-50.9% ▼

Open Cases Count by State

View by Court | All

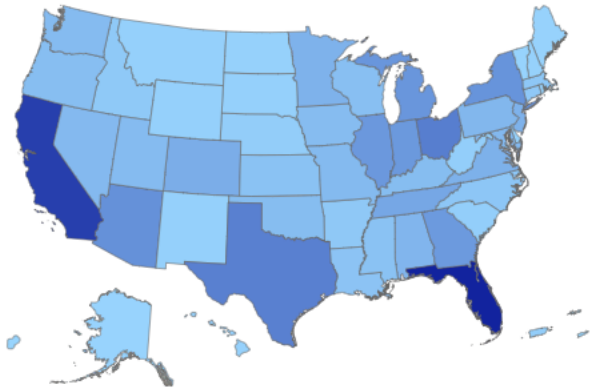

State: All

Monthly Open Cases Count by Year

All

More options

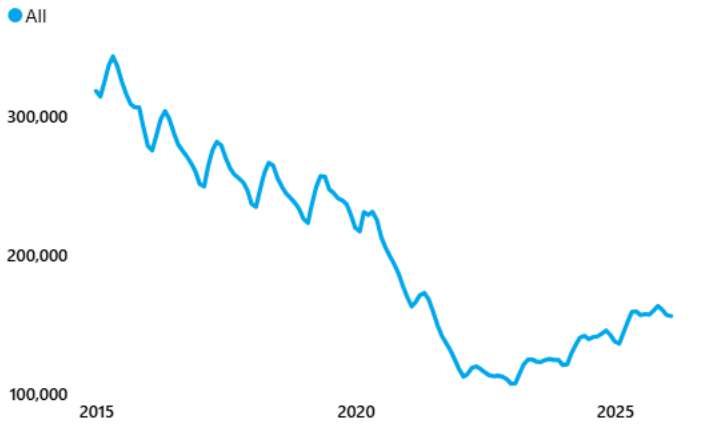

Proceeding Type: Bankruptcy | **Chapter:** 7 | **Debtor Type:** Individual | **Period:** 2015-2026 | **Variable:** Open Cases | **Measure:** Count | **Interval:** Monthly

NBS NATIONAL BANKRUPTCY SERVICES

Market Trends

Individual Chapter 13 New Monthly Filings

epiq bankruptcy analytics

Filings | Open Cases | Closed Cases | Stakeholders

Summary | Periods | Trends

Filings | Summary

Reset

Proceeding Type
Bankruptcy | Adversary

Chapter
7 | 9 | 11 | 11(V) | 12 | 13 | 15 | All

Debtor Type
Individual | Commercial

As of Date 3/1/2026

Period
WTD | MTD | YTD | LW | LM | LY

Variable
Filings

Measure
Count

Filings Count - Last Month

As of Date	Selected Period	Prior Period	Change from Prior Period
Mar 01, 2026	Feb 01, 2026 to Feb 28, 2026	Jan 01, 2026 to Jan 31, 2026	Feb 01, 2026 to Feb 28, 2026
103	16,437	17,045	-3.6% ▼

Filings Count by State

View by Court | All

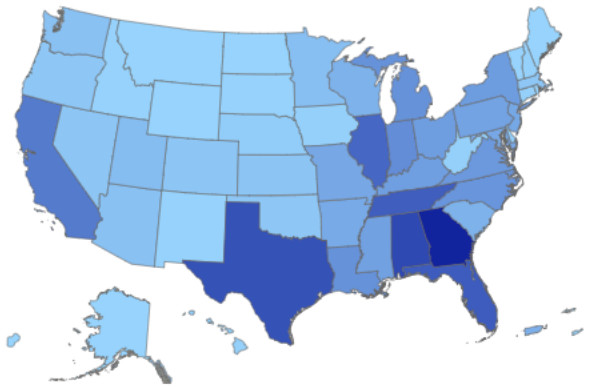

State: All

State Rank

by Selected Period

More options

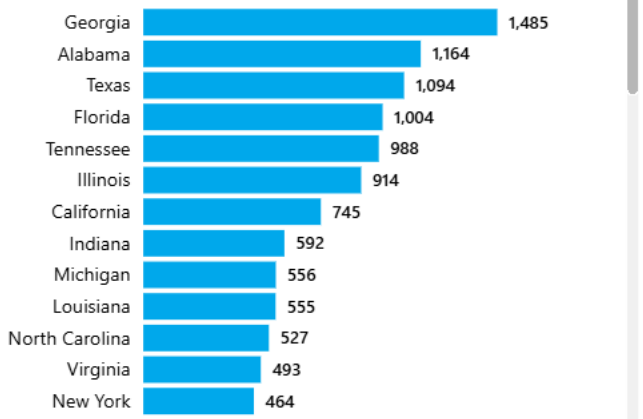

Proceeding Type: Bankruptcy | **Chapter:** 13 | **Debtor Type:** Individual | **Variable:** Filings | **Measure:** Count | **Ranking:** by Selected Period

NBS NATIONAL BANKRUPTCY SERVICES

Market Trends

Individual Chapter 13 Monthly Filings

epiq bankruptcy analytics

Filings | Open Cases | Closed Cases | Stakeholders

Summary | Periods | Trends

Filings | Trends

Reset

Proceeding Type
Bankruptcy | Adversary

Chapter
7 | 9 | 11 | 11(V) | 12 | 13 | 15 | All

Debtor Type
Individual | Commercial

Period
2015 – 2026

Variable
Filings

Measure
Count

Interval
Monthly | Annual

Filings Count

Selected Period Total	Full Month Average	% Change
Jan 2015 to Feb 2026	Jan 2015 to Feb 2026	Jan 2015 to Feb 2026
2,402,442	17,929	-28.7% ▼

Filings Count by Court

View by State | All

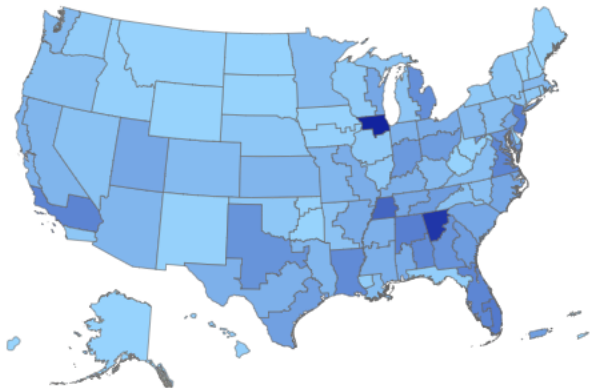

Court: All

Monthly Filings Count by Year

All

More options

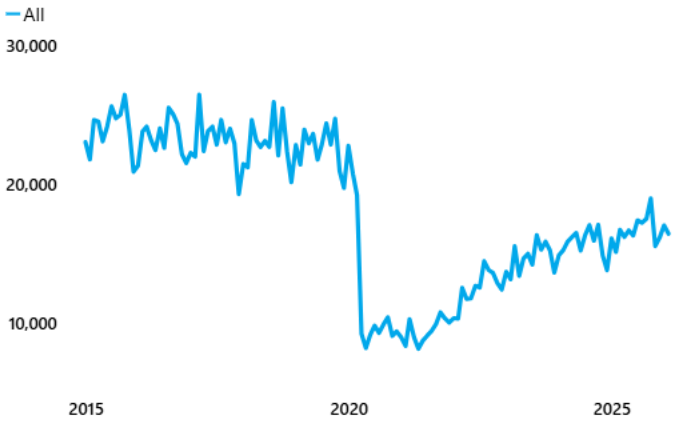

Proceeding Type: Bankruptcy | **Chapter:** 13 | **Debtor Type:** Individual | **Period:** 2015-2026 | **Variable:** Filings | **Measure:** Count | **Interval:** Monthly

NBS NATIONAL BANKRUPTCY SERVICES

Market Trends

Individual Chapter 13 Open Cases

epiq bankruptcy analytics

Filings | **Open Cases** | Closed Cases | Stakeholders

Summary | Periods | Trends

Open Cases | Trends

Reset

Proceeding Type
Bankruptcy | Adversary

Chapter
7 | 9 | 11 | 11(V)
12 | 13 | 15 | All

Debtor Type
Individual | Commercial

Period
2015 — 2026

Variable
Open Cases

Measure
Count

Interval
Monthly | Annual

Open Cases Count

End of Selected Periods	Monthly Average	% Change
Jan 2015 to Feb 2026	Jan 2015 to Feb 2026	Jan 2015 to Feb 2026
661,198	856,042	-46.6% ▼

Open Cases Count by State

View by Court | All

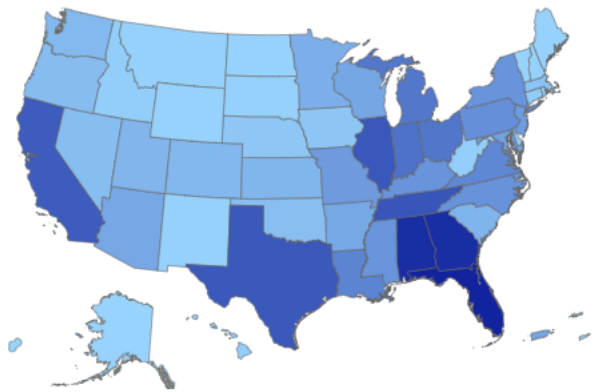

State: All

Monthly Open Cases Count by Year

All

More options

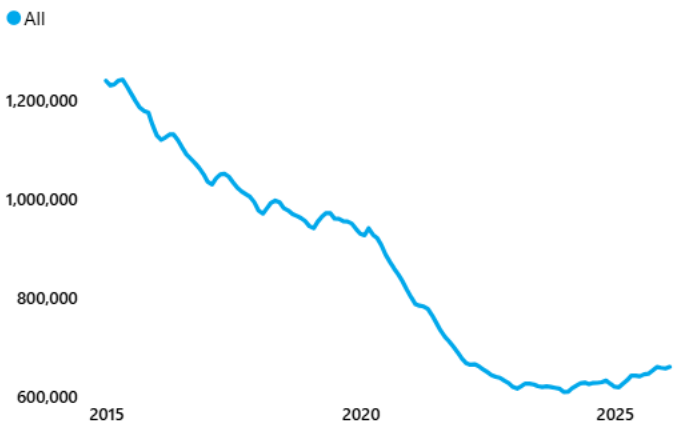

Proceeding Type: Bankruptcy | **Chapter:** 7, 13 | **Debtor Type:** Individual | **Period:** 2015-2026 | **Variable:** Open Cases | **Measure:** Count | **Interval:** Monthly

NBS NATIONAL BANKRUPTCY SERVICES

Market Trends

All Commercial New Monthly Filings

epiq bankruptcy analytics

Filings | Open Cases | Closed Cases | Stakeholders

Summary | Periods | Trends

Filings | Summary

Reset

Proceeding Type
Bankruptcy | Adversary

Chapter
7 | 9 | 11 | 11(V) | 12 | 13 | 15 | All

Debtor Type
Individual | Commercial

As of Date 3/1/2026

Period
WTD | MTD | YTD | LW | LM | LY

Variable
Filings

Measure
Count

Filings Count - Last Month

As of Date	Selected Period	Prior Period	Change from Prior Period
Mar 01, 2026	Feb 01, 2026 to Feb 28, 2026	Jan 01, 2026 to Jan 31, 2026	Feb 01, 2026 to Feb 28, 2026
32	2,666	2,856	-6.7% ▼

Filings Count by State

View by Court | All

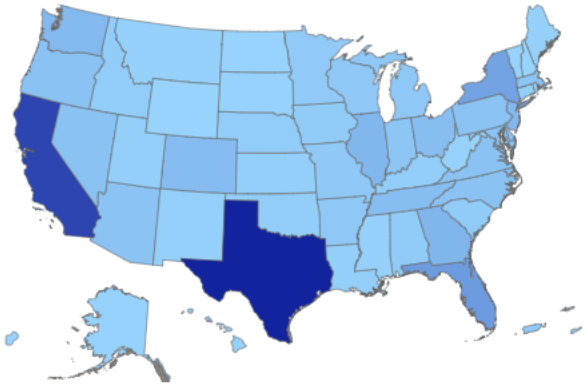

State: All

State Rank

by Selected Period

More options

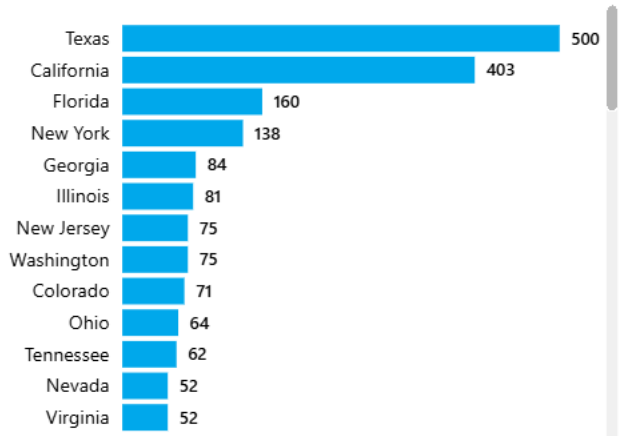

Proceeding Type: Bankruptcy | **Chapter:** 7, 9, 11, 11(V), 12, 13, 15 | **Debtor Type:** Commercial | **Variable:** Filings | **Measure:** Count | **Ranking:** by Selected Period

NATIONAL BANKRUPTCY SERVICES

Market Trends

Commercial Chapter 11 Annual Filings

epiq bankruptcy analytics

Filings | Open Cases | Closed Cases | Stakeholders

Summary | Periods | Trends

Filings | Trends

Reset

Proceeding Type
Bankruptcy | Adversary

Chapter
7 | 9 | 11 | 11(V)
12 | 13 | 15 | All

Debtor Type
Individual | Commercial

Period
2015 – 2026

Variable
Filings

Measure
Count

Interval
Monthly | Annual

Filings Count

Selected Period Total	Full Year Average	% Change
2015 to 2025	2015 to 2025	2015 to 2025
56,036	5,094	11.0% ▲

Filings Count by Court

View by State | All

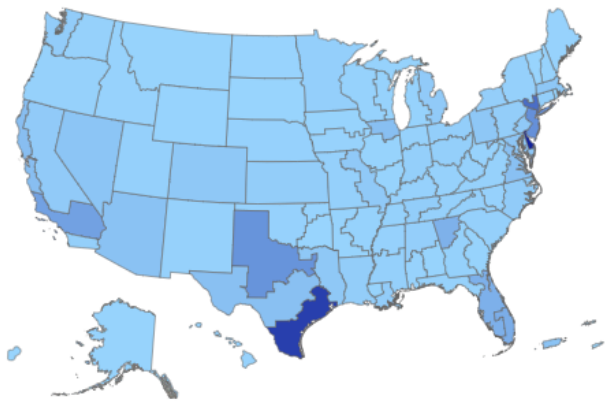

Court: All

Annual Filings Count

All

More options

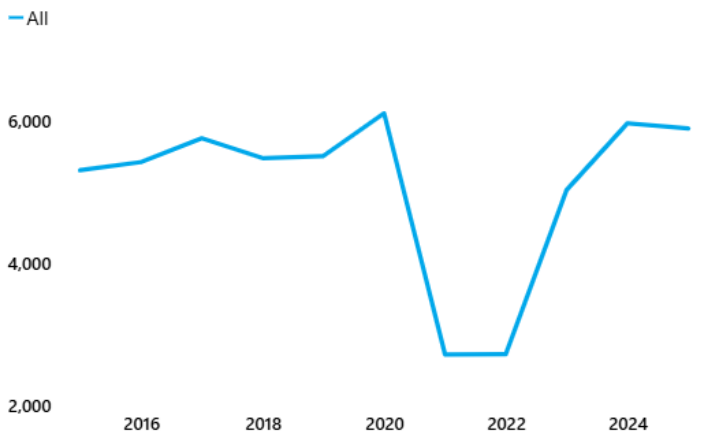

Proceeding Type: Bankruptcy | **Chapter:** 11 | **Debtor Type:** Commercial | **Period:** 2015-2026 | **Variable:** Filings | **Measure:** Count | **Interval:** Annual

NBS NATIONAL BANKRUPTCY SERVICES

epiq

Market Trends

Commercial Chapter 11 Open Cases

epiq bankruptcy analytics

Filings | **Open Cases** | Closed Cases | Stakeholders

Summary | **Periods** | **Trends** — **Open Cases | Trends**

Reset

Proceeding Type
Bankruptcy | Adversary

Chapter
7 | 9 | 11 | 11(V)
12 | 13 | 15 | All

Debtor Type
Individual | Commercial

Period
2009 — 2026

Variable
Open Cases

Measure
Count

Interval
Monthly | Annual

Open Cases Count

End of Selected Periods	Monthly Average	% Change
Jan 2009 to Feb 2026	Jan 2009 to Feb 2026	Jan 2009 to Feb 2026
17,610	15,459	19.9% ▲

Open Cases Count by State — View by Court — All

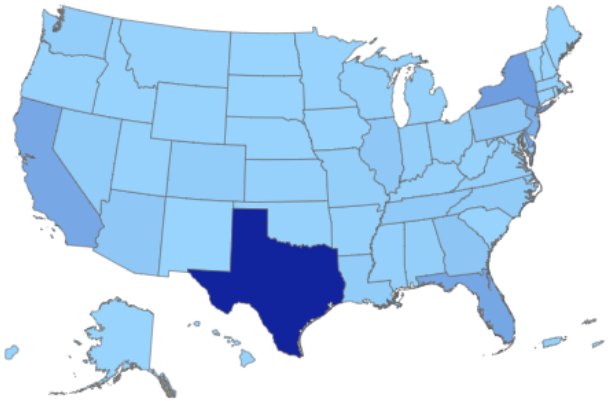

State: All

Monthly Open Cases Count by Year — All

More options

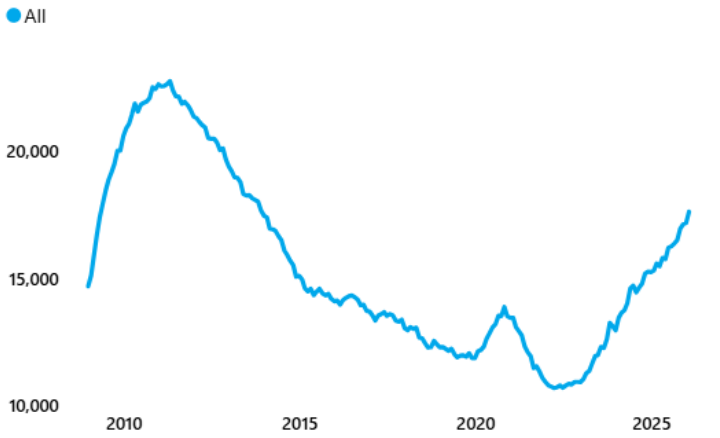

Proceeding Type: Bankruptcy | **Chapter:** 11, 11(V) | **Debtor Type:** Both | **Period:** 2009-2026 | **Variable:** Open Cases | **Measure:** Count | **Interval:** Monthly

NBS NATIONAL BANKRUPTCY SERVICES

Market Trends

All Chapters State Rankings by % Change

epiq bankruptcy analytics

Filings | Open Cases | Closed Cases | Stakeholders

Summary | Periods | Trends

Filings | Summary

Reset

Proceeding Type
Bankruptcy | Adversary

Chapter
7 | 9 | 11 | 11(V) | 12 | 13 | 15 | All

Debtor Type
Individual | Commercial

As of Date 3/1/2026

Period
WTD | MTD | YTD | LW | LM | LY

Variable
Filings

Measure
Count

Filings Count - Last Month

As of Date	Selected Period	Prior Period	Change from Prior Period
Mar 01, 2026	Feb 01, 2026 to Feb 28, 2026	Jan 01, 2026 to Jan 31, 2026	Feb 01, 2026 to Feb 28, 2026
240	45,891	45,815	0.2% ▲

Filings Count by State

View by Court: All

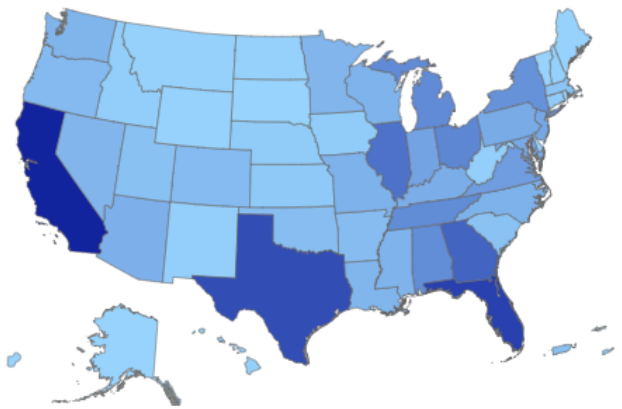

State: All

State Rank

by % Change

More options

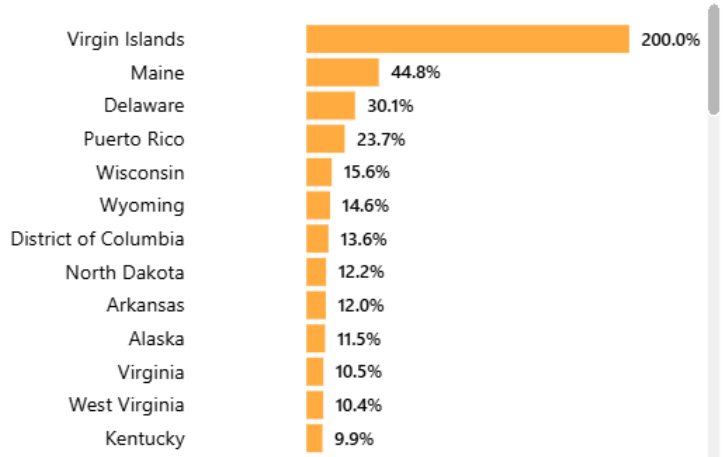

Proceeding Type: Bankruptcy | **Chapter:** 7, 9, 11, 11(V), 12, 13, 15 | **Debtor Type:** Both | **Variable:** Filings | **Measure:** Count | **Ranking:** by % Change

NBS NATIONAL BANKRUPTCY SERVICES

Market Trends

All Chapters Court Rankings by % Change

epiq bankruptcy analytics

Filings | Open Cases | Closed Cases | Stakeholders

Summary | Periods | Trends

Filings | Summary

Reset

Proceeding Type
Bankruptcy | Adversary

Chapter
7 | 9 | 11 | 11(V) | 12 | 13 | 15 | All

Debtor Type
Individual | Commercial

As of Date 3/1/2026

Period
WTD | MTD | YTD | LW | LM | LY

Variable
Filings

Measure
Count

Filings Count - Last Month

As of Date	Selected Period	Prior Period	Change from Prior Period
Mar 01, 2026	Feb 01, 2026 to Feb 28, 2026	Jan 01, 2026 to Jan 31, 2026	Feb 01, 2026 to Feb 28, 2026
240	45,891	45,815	0.2% ▲

Filings Count by Court

View by State | All

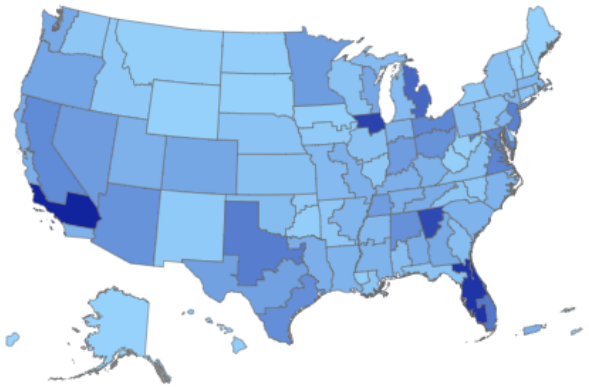

Court: All

Court Rank

by % Change

More options • • •

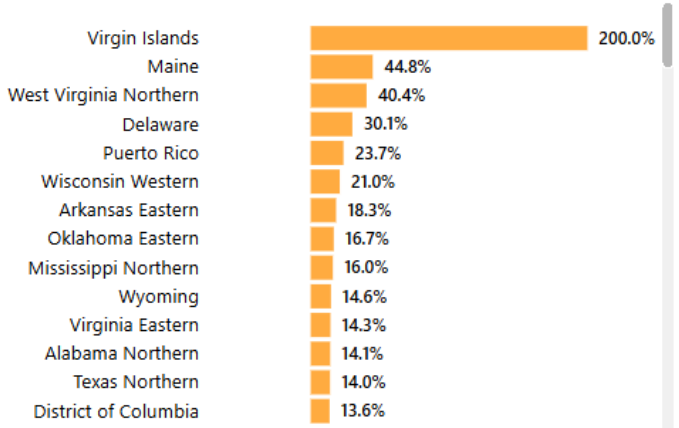

Proceeding Type: Bankruptcy | **Chapter:** 7, 9, 11, 11(V), 12, 13, 15 | **Debtor Type:** Both | **Variable:** Filings | **Measure:** Count | **Ranking:** by % Change

NATIONAL BANKRUPTCY SERVICES

epiq

Market Trends

Chapter 7 State Rankings by % Change

epiq bankruptcy analytics

Filings | Open Cases | Closed Cases | Stakeholders

Summary | Periods | Trends

Filings | Summary

Reset

Proceeding Type
Bankruptcy | Adversary

Chapter
7 | 9 | 11 | 11(V) | 12 | 13 | 15 | All

Debtor Type
Individual | Commercial

As of Date 3/1/2026

Period
WTD | MTD | YTD | LW | LM | LY

Variable
Filings

Measure
Count

Filings Count - Last Month

As of Date	Selected Period	Prior Period	Change from Prior Period
Mar 01, 2026	Feb 01, 2026 to Feb 28, 2026	Jan 01, 2026 to Jan 31, 2026	Feb 01, 2026 to Feb 28, 2026
117	28,048	27,201	3.1% ▲

Filings Count by State

View by Court | All

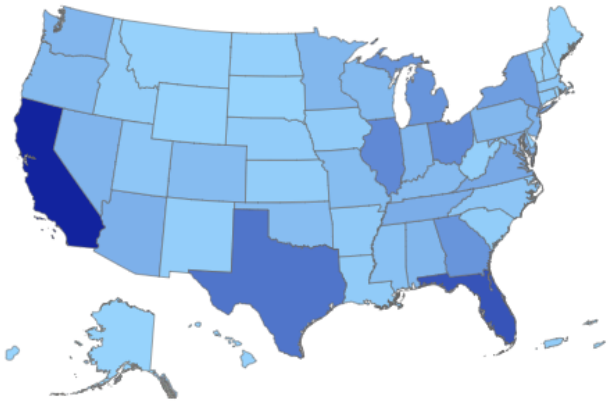

State: All

State Rank

by % Change

More options

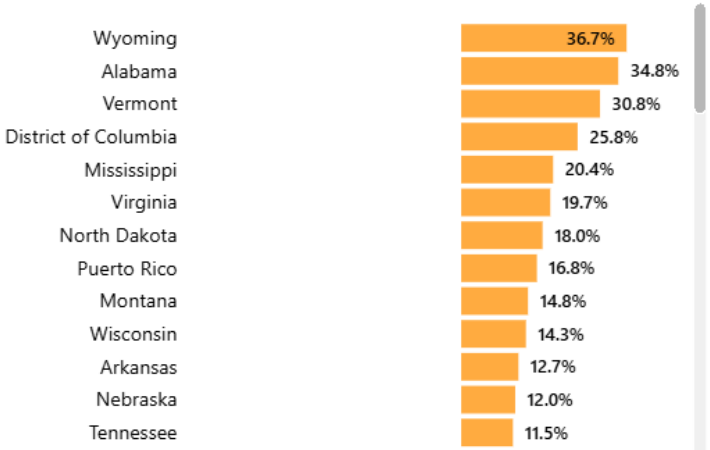

Proceeding Type: Bankruptcy | **Chapter:** 7 | **Debtor Type:** Both | **Variable:** Filings | **Measure:** Count | **Ranking:** by % Change

NBS NATIONAL BANKRUPTCY SERVICES

epiq

Market Trends

Chapter 7 Court Rankings by % Change

epiq bankruptcy analytics

Filings | Open Cases | Closed Cases | Stakeholders

Summary | Periods | Trends

Filings | Summary

Reset

Proceeding Type: Bankruptcy | Adversary

Chapter: 7 | 9 | 11 | 11(V) | 12 | 13 | 15 | All

Debtor Type: Individual | Commercial

As of Date: 3/1/2026

Period: WTD | MTD | YTD | LW | LM | LY

Variable: Filings

Measure: Count

Filings Count - Last Month

As of Date	Selected Period	Prior Period	Change from Prior Period
Mar 01, 2026	Feb 01, 2026 to Feb 28, 2026	Jan 01, 2026 to Jan 31, 2026	Feb 01, 2026 to Feb 28, 2026
117	28,048	27,201	3.1% ▲

Filings Count by Court

View by State | All

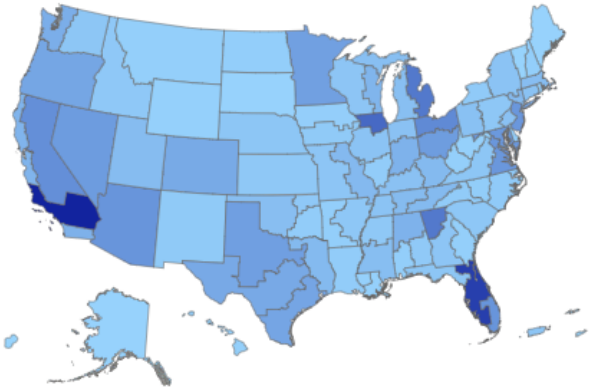

Court: All

Court Rank

by % Change

More options

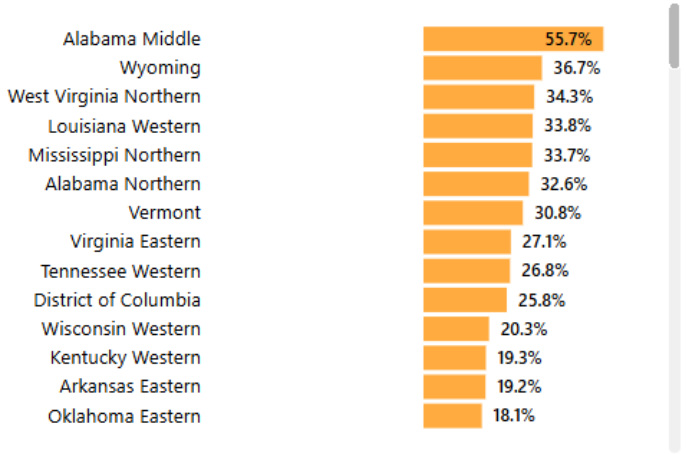

Proceeding Type: Bankruptcy | **Chapter:** 7 | **Debtor Type:** Both | **Variable:** Filings | **Measure:** Count | **Ranking:** by % Change

NBS NATIONAL BANKRUPTCY SERVICES

Market Trends

Chapter 13 State Rankings by % Change

epiq bankruptcy analytics

Filings | Open Cases | Closed Cases | Stakeholders

Summary | Periods | Trends

Filings | Summary

Reset

Proceeding Type
Bankruptcy | Adversary

Chapter
7 | 9 | 11 | 11(V) | 12 | 13 | 15 | All

Debtor Type
Individual | Commercial

As of Date 3/1/2026

Period
WTD | MTD | YTD | LW | LM | LY

Variable
Filings

Measure
Count

Filings Count - Last Month

As of Date	Selected Period	Prior Period	Change from Prior Period
Mar 01, 2026	Feb 01, 2026 to Feb 28, 2026	Jan 01, 2026 to Jan 31, 2026	Feb 01, 2026 to Feb 28, 2026
106	16,881	17,534	-3.7% ▼

Filings Count by State

View by Court: All

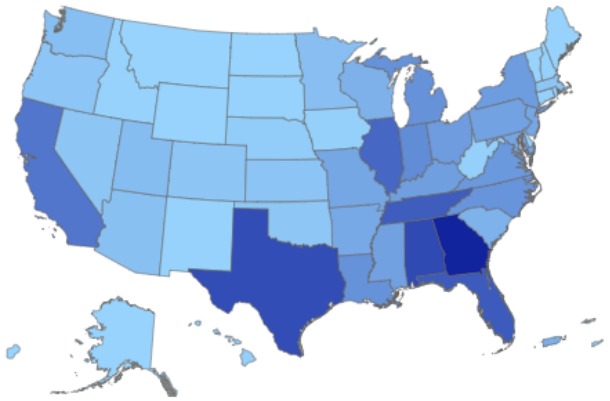

State: All

State Rank

by % Change

More options

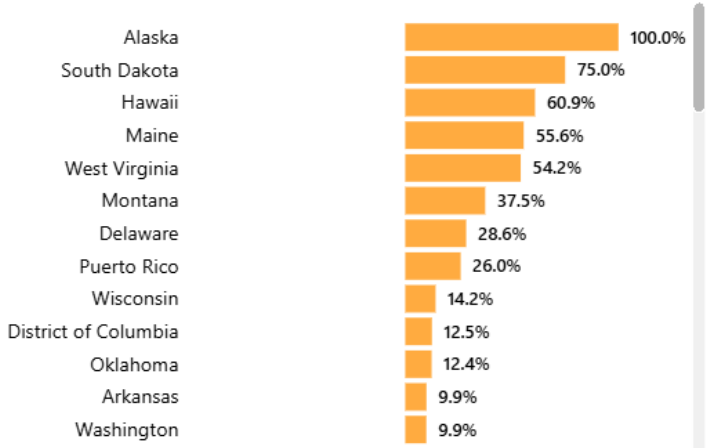

Proceeding Type: Bankruptcy | **Chapter:** 13 | **Debtor Type:** Both | **Variable:** Filings | **Measure:** Count | **Ranking:** by % Change

NBS NATIONAL BANKRUPTCY SERVICES

Market Trends

Chapter 13 Court Rankings by % Change

epiq bankruptcy analytics

Filings | Open Cases | Closed Cases | Stakeholders

Summary | Periods | Trends

Filings | Summary

Reset

Proceeding Type: Bankruptcy | Adversary

Chapter: 7 | 9 | 11 | 11(V) | 12 | 13 | 15 | All

Debtor Type: Individual | Commercial

As of Date: 3/1/2026

Period: WTD | MTD | YTD | LW | LM | LY

Variable: Filings

Measure: Count

Filings Count - Last Month

As of Date	Selected Period	Prior Period	Change from Prior Period
Mar 01, 2026	Feb 01, 2026 to Feb 28, 2026	Jan 01, 2026 to Jan 31, 2026	Feb 01, 2026 to Feb 28, 2026
106	16,881	17,534	-3.7% ▼

Filings Count by Court

View by State | All

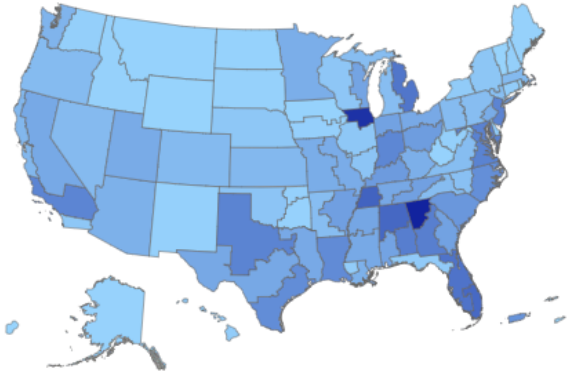

Court: All

Court Rank

by % Change

More options

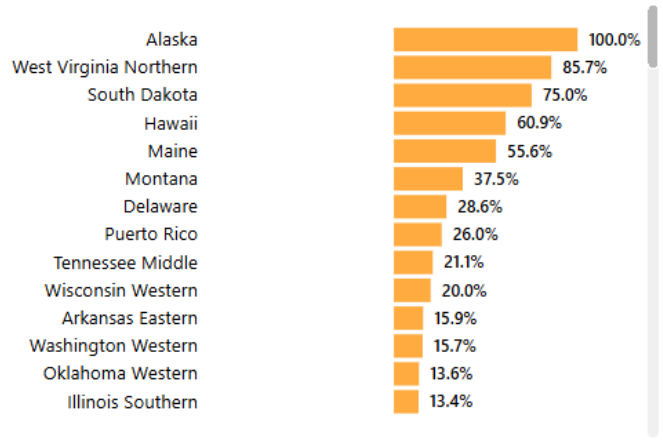

Proceeding Type: Bankruptcy | **Chapter:** 13 | **Debtor Type:** Both | **Variable:** Filings | **Measure:** Count | **Ranking:** by % Change

NBS NATIONAL BANKRUPTCY SERVICES

Market Trends

Chapter 11 State Rankings by % Change

epiq bankruptcy analytics

Filings | Open Cases | Closed Cases | Stakeholders

Summary | Periods | Trends

Filings | Summary

Reset

Proceeding Type
Bankruptcy | Adversary

Chapter
7 | 9 | 11 | 11(V)
12 | 13 | 15 | All

Debtor Type
Individual | Commercial

As of Date 3/1/2026

Period
WTD | MTD | YTD
LW | LM | LY

Variable
Filings

Measure
Count

Filings Count - Last Month

As of Date	Selected Period	Prior Period	Change from Prior Period
Mar 01, 2026	Feb 01, 2026 to Feb 28, 2026	Jan 01, 2026 to Jan 31, 2026	Feb 01, 2026 to Feb 28, 2026
17	921	1,054	-12.6% ▼

Filings Count by State

View by Court | All

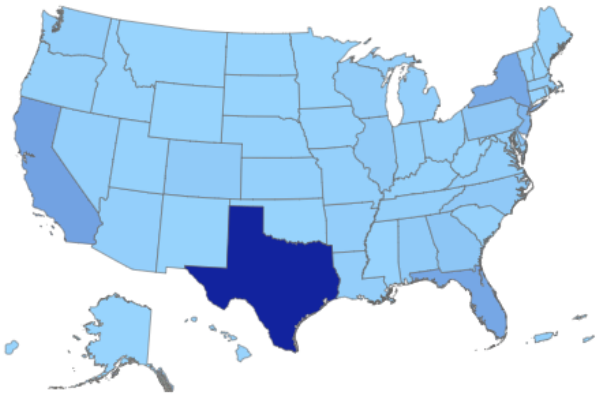

State: All

State Rank

by % Change

More options

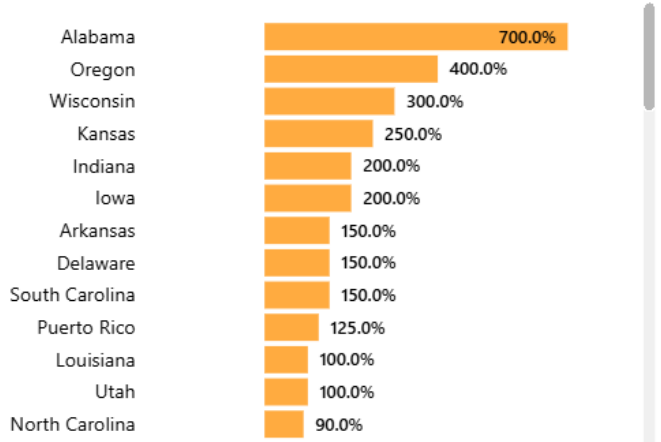

Proceeding Type: Bankruptcy | **Chapter:** 11, 11(V) | **Debtor Type:** Both | **Variable:** Filings | **Measure:** Count | **Ranking:** by % Change

NE SERVICES

epiq

Market Trends

Chapter 11 Court Rankings by % Change

epiq bankruptcy analytics

Filings | Open Cases | Closed Cases | Stakeholders

Summary | Periods | Trends

Filings | Summary

Reset

Proceeding Type
Bankruptcy | Adversary

Chapter
7 | 9 | 11 | 11(V) | 12 | 13 | 15 | All

Debtor Type
Individual | Commercial

As of Date 3/1/2026

Period
WTD | MTD | YTD | LW | LM | LY

Variable
Filings

Measure
Count

Filings Count - Last Month

As of Date	Selected Period	Prior Period	Change from Prior Period
Mar 01, 2026	Feb 01, 2026 to Feb 28, 2026	Jan 01, 2026 to Jan 31, 2026	Feb 01, 2026 to Feb 28, 2026
17	921	1,054	-12.6% ▼

Filings Count by Court

View by State | All

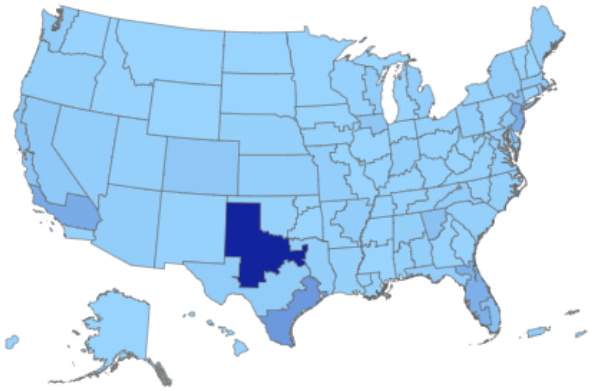

Court: All

Court Rank

by % Change

More options • • •

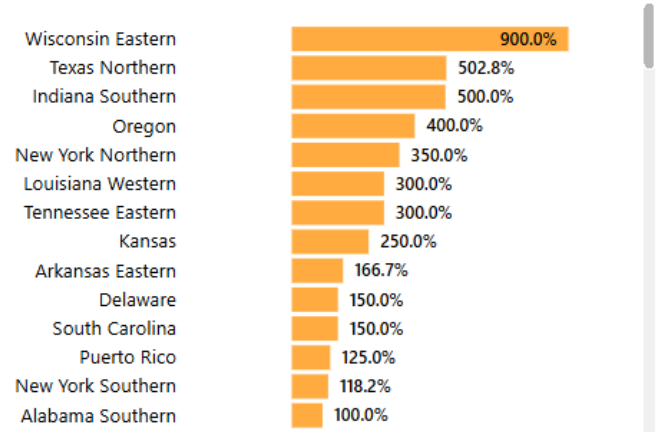

Proceeding Type: Bankruptcy | **Chapter:** 11, 11(V) | **Debtor Type:** Both | **Variable:** Filings | **Measure:** Count | **Ranking:** by % Change

NBS NATIONAL BANKRUPTCY SERVICES

Market Trends

All Chapter Bankruptcy New Filings Top Attorney - YTD

epiq bankruptcy analytics

Filings | Open Cases | Closed Cases | **Stakeholders**

Summary | Attorney / Firm

Stakeholders | Summary

Reset

Stakeholder Type

Attorney

- Attorney
- Law Firm
- Judge
- Trustee

Stakeholder Name

All

Stakeholder - Not Specified

Exclude | Include

Proceeding Type

Bankruptcy | Adversary

Chapter

7 | 9 | 11 | 11(V) | 12 | 13 | 15 | All

Debtor Type

Individual | Commercial

Period

1/1/2026 — 3/1/2026

Variable

Filings

Measure

Count

Period : Jan 01, 2026 to Mar 01, 2026

Total Cases	Distinct Stakeholder Names	Average Cases
91,946	17,116	5

Filings Count by Stakeholder

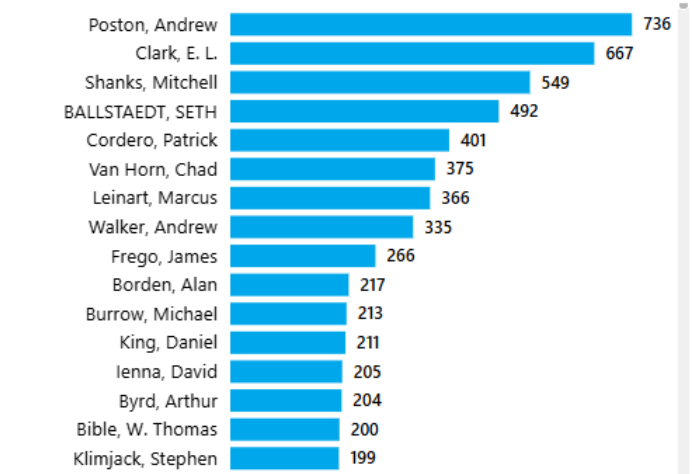

Court Rank — View by Court

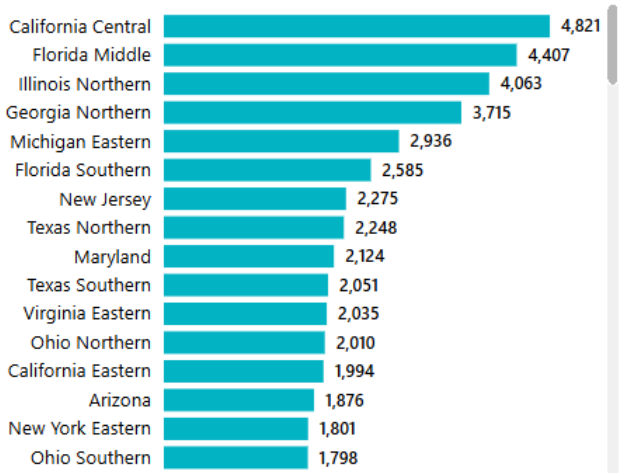

Type: Attorney | **Name:** All | **Not Specified:** Include | **Proceeding Type:** Bankruptcy | **Chapter:** ALL | **Debtor Type:** Both | **Period:** Jan 01, 2026 to Mar 01, 2026 | **Variable:** Filings | **Measure:** Count

NATIONAL BANKRUPTCY SERVICES

epiq

Thank you.

Copyright 2025. All Rights Reserved.